Section #7 Pictorial Table Of Contents How To T-Slot Gravity Roller

Introduction To Accessories

Order

Page 435

Cable &

Tube Clips

Page 440

Cart Guard®

Corners

Page 445

Tube and Wire

Clamps

End Caps

Page 436

Cable

Mount Blocks

Page 441

AkroBins®

Page 446

Pressure

Manifold Plates



Page 434

Cable Ties



Page 439

Cart Guard®



Page 444

Label Holders











Pages 451-453





Nylon T-Slot Nut



Page 441



Page 447

T-Slot Velcro® Fastener



Page 454



Wiring Duct

Page 439

Laminated Table

Tops & Kits

Page 443

Plastic Document

Holders



Page 438

Mounting Block

Grounding Terminal



Rubber Bumpers



Page 448

Page 449

Power Strips



Color Stuff!

7

- Add air and fluid options to your frame •
- Ergonomic and adjustable •
- Easy to add accessories •
- Build your own: • **Workstations**
 - **Inventory Systems**
 - **Pressure Manifolds**
 - Work Benches
 - **QC** Stations
 - Shelving
 - Storage
 - and lots more!

Phone: 260-248-8030

433











Tread Strips

Page 438

Anodize

Breaker

Page 442

















7

80/20[°] Inc. The Industrial Erector Set® THE STANDARD

Introduction to Accessories

Section 7 contains all the information needed for adding accessories to your application. The components in this section can be used to complete your project and enhance your design.

End caps and T-slot covers enclose the ends of your profile and cover the T-slots. They fit all of our T-slotted profiles and are available in different styles and many colors.

Table tops, which include a bumper edge, increase the flexibility of any workstation or desk.

Cart Guard® is a flexible PVC bumper, available in various colors, that will protect your application and anything that comes into contact with it.

AkroBins® and shelf bins, available in a variety of sizes and colors, are an economical way to store and display parts and components.

We have accessories of all kinds, including tool hangers and tube clamps. Use tool hangers to hang air tools, cable reels or transport cables. Single, double and stackable tube clamps attach your tubes and wires of all sizes.

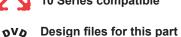
Manifold plates are compatible with most fluids and gases. Select from our T-slotted profiles such as 1020, 1030, 2020, 2040, 1530, 1530-Lite, 1545, 3030, or 3060. If you need a custom manifold plate, check out our structural shapes, pages 203-220, and call 80/20 or your local distributor for a custom machining quote.

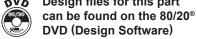
Considerations

- Custom designs to fit your space constraints
- Workstation and desk components to meet the demands and needs of the job at hand
- Aesthetically pleasing
- End or side mounts for manifold plates, even CUSTOM plates (our specialty)
- Accessories that complement your design
- COLORS! COLORS! COLORS!
- One-stop shopping!...only at 80/20[®]

Legend for Icons

This part is 10 Series compatible





This part is available in several colors

We specialize in



This part can use double economy T-nuts (see bolt kit table P on page 268)

This part can use triple economy T-nuts (see bolt kit table Q on page 268)

How to Order 80/20[®] Accessories

Ordering accessories is a simple process; just list the part number, quantity, and a brief description of the accessory (see order example below). When you purchase accessories that require cut-to-length services, please include those charges with the complete order. Many parts have color choices; be sure to indicate the desired color when ordering. If ordering a manifold that mounts on the side, please send a drawing of the profile with your order. And remember to order an aluminum container hanger for each AkroBin® ordered.

				How To Order		
	Shipping Met	nod:		Ship To:		
				Customer:		
	Ordered	By:		Address:		
				City / State:		
	Complete A	ddress &	Shipping			
		uired N				
_	Part No.	Quantity	Length	Description / Machining	Price/ UOM	Ext. Price
	1010	2	18.50"	7042 in A both ends	\$.23	\$8.51
1	1515-Lite-145	<u> </u>	145.00"	Full length profile	\$65.25	\$326.25
· I	<u> </u>	4	40.00"	7029 one end	\$2.95	\$472.00
		4	36.00	7050 style G in W, X both ends	\$1.50	\$216.00
2-	CM01-051006	2		Custom bracket per drawing #1	\$23.00	\$46.00
3-	2611	1	5.25 sf.	1/4" bronze polycarb 1 @ 18" x 40" w/ 7311 per drawing	\$10.40	\$54.60
	7150			Cut plastic panels all sides < -48"	\$10.50	\$10.50
	7042	4		10 Series anchor fastener counterbore	\$2.25	\$9.00
	7005	2		Cut-to-length for 1010	\$1.95	\$3.90
4	7023	4		Cut-to-length for 3060	\$2.90	\$11.60
T	7030	4		Cut-to-length for 3030	\$2.60	\$10.40
	7050	64 4		15 Series drill access hole 5/16-18 tap service for 3060	\$1.95 \$15.20	\$124.80
	7029	2		Anchor fastener notch for 10 Series	\$0.53	\$60.80 \$1.06
	3380	32		15 Series 5/16-18 black zinc end fastener w/ screw	\$1.60	\$51.20
	2114 2050	<u> </u>		Gray T-Slot covers for 10 Series End caps for 3030	\$3.45 \$1.85	\$55.20 \$14.80
	3395	4		10 Series anchor fasteners	\$1.05	\$14.60
2	3279			15 Series 5/16-18 black zinc double economy T-nut	\$0.79	\$3.95
	4132	12		2 hole inside corner gusset bracket	\$3.95	\$47.40
	3393	24		10 Series 1/4-20 BHSCS & economy T-nut	\$0.40	\$9.60
	T			TOTAL		\$1549.17
					rices shown for illus	
	Special Instru	ctions: Mus	st be delive	Contact contac	our distributor for a	personalized quote.

1 - Profiles = Pages 147-202 • 2 - Custom Parts = Pages 203-220 • 3 - Panels = Pages 349-432

4 - Machining Services = Pages 559-608 • 5 - Accessories & Tools = Pages 433-456 & 549-558



The Industrial Erector Set® THE STANDARD 634

- Can be mounted with 1/4-20 or 5/16-18 screws shown on pages 249-252. See page 564 for tapping service
- Made of molded black ABS with white screen printed logo or plain black
- For use with T-slotted profiles
- The finishing touch for your project
- Available in red, blue, yellow and gray



.045

.065

1.5" x 4.5" x 3/16"

3" x 3" x 3/16"

		Part No.					
Black	Red	Blue	Yellow	Gray	Description	Size	Lbs.
2015 🔀	2015RED 🔀	2015BLU 🔀	2015YEL 🔀	2015GRA 🔀	1010 End Cap	1" x 1" x 1/8"	.005
2022 🔀	2022RED 🔀	2022BLU 🔀	2022YEL 🔀	2022GRA 🔀	1012 End Cap	1" x 1" x 1/8"	.003
2025 🔀	2025RED 🔀	2025BLU 🔀	2025YEL 🔀	2025GRA 🔀	1020 End Cap	1" x 2" x 1/8"	.010
2026 🔀	2026RED 🔀	2026BLU 🔀	2026YEL 🔀	2026GRA 🔀	1030 End Cap	1" x 3" x 1/8"	.015
2028 🔀	2028RED 🔀	2028BLU 🔀	2028YEL 🔀	2028GRA 🔀	2020 End Cap	2" x 2" x 1/8"	.020
2030	2030RED	2030BLU	2030YEL	2030GRA	1515/1515 Lite End Cap	1.5" x 1.5" x 3/16"	.015
2035	2035RED	2035BLU	2035YEL	2035GRA	1517 Quarter Round End Cap	1.5" x 1.5" x 3/16"	.013
2045	2045RED	2045BLU	2045YEL	2045GRA	1530/1530 Lite End Cap	1.5" x 3" x 3/16"	.030
2046	2046RED	2046BLU	2046YEL	2046GRA	1545 End Cap	1.5" x 4.5" x 3/16"	.045
2050	2050RED	2050BLU	2050YEL	2050GRA	3030 End Cap	3" x 3" x 3/16"	.065
2036	-	-	-	-	1534 Lite End Cap (Black Only)	1.5" x .75" x 1/8"	.007
2037	-	-	-	-	3034 Lite End Cap (Black Only)	3.0" x .75" x 1/8"	.017
2015-Plain 🔀	-	-	-	-	1010 Plain End Cap	1" x 1" x 1/8"	.005
2022-Plain 🔀	-	-	-	-	1012 Plain End Cap	1" x 1" x 1/8"	.003
2025-Plain 🔀	-	-	-	-	1020 Plain End Cap	1" x 2" x 1/8"	.010
2026-Plain 🔀	-	-	-	-	1030 Plain End Cap	1" x 3" x 1/8"	.015
2028-Plain 🔀	-	-	-	-	2020 Plain End Cap	2" x 2" x 1/8"	.020
2030-Plain	-	-	-	-	1515/1515 Lite Plain End Cap	1.5" x 1.5" x 3/16"	.015
2035-Plain	-	-	-	-	1517 Quarter Round Plain End Cap	1.5" x 1.5" x 3/16"	.013
2045-Plain	-	-	-	-	1530/1530 Lite Plain End Cap	1.5" x 3" x 3/16"	.030

-

-

2046-Plain

-

-

_

-

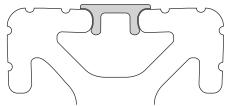
-

-

Standard T-Slot Covers 634

- Makes a great dust cover for T-slots
- OSHA friendly
- · Cover wires and tubes in T-slots
- · Available in black, gray and high-visibility yellow
- Stock length = 72.5"
- TIP: Use soft face mallet found on page 558 to tap the cover into the T-slot



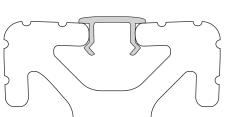


Part No.	Description	Lbs.
2112 🔀	Safety Yellow T-Slot Cover - 10 Series	.096
2113 🔀	Black T-Slot Cover - 10 Series	.096
2114 🔀	Gray T-Slot Cover - 10 Series	.096
2109	Safety Yellow T-Slot Cover - 15 Series	.121
2110	Black T-Slot Cover - 15 Series	.121
2111	Gray T-Slot Cover - 15 Series	.121

🔀 = 10 Series Compatible Part

000 Economy T-Slot Covers

- 10 and 15 Series compatible
- Cover wires and tubes in T-slots
- · Cuts easily with metal shears
- Stock length = 72.5"
- Presses easily into T-slots



www.8020.net

· Available in red, blue, black, gray, yellow and orange

Part No.	Description	Lbs.
2819 🔀	Safety Yellow - 10 Series	.052
2820 🔀	Black - 10 Series	.052
2821 🔀	Gray - 10 Series	.052
2818 🔀	Red - 10 Series	.052
2817 🔀	Blue - 10 Series	.052
2816 🔀	Orange - 10 Series	.052
2822	Safety Yellow - 15 Series	.113
2823	Black - 15 Series	.113
2824	Gray - 15 Series	.113
2825	Red - 15 Series	.113
2826	Blue - 15 Series	.113
2827	Orange - 15 Series	.113

🔀 = 10 Series Compatible Part



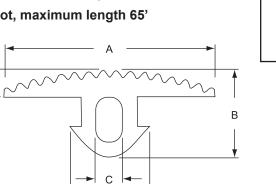
1545 Plain End Cap

3030 Plain End Cap

Phone: 260-248-8030 • Fax: 260-248-8029

80/20[°] Inc. The Industrial Erector Set® **THE STANDARD**

- Press-fits in 15 Series T-slot
- · Anti-slip ribbed surface on top side
- Sold by the foot, maximum length 65'



— D ____

Part No.	Slot Tab	Α	В	C	D	E	Lbs. / Ft.	Length	Compatibility Code*
12006	.315	1.224	.516	.335	.472	.157	.46	Sold by the foot	8-15, 8-30, 8-40



Fiberglass Reinforced Nylon, Black

- Roller pin snaps in/out
- Reverses to fit slot 8/10 profiles
- Use with gravity rollers on page 1134

н αC

Recommended Mounting Hardware:

Part No. Series Qty Description 75-3601 15 1 M6 x 14mm BHSCS & Drop-In T-nut

Part No.	Α	В	C	D	E	F	G	Н	Lbs.	Compatibility Code*
12167	1.969	.283	.256	.276	.394	.709	.472	.315	.018	8-15, 8-40, 10-45


* See Compatibility Code information on page 152.

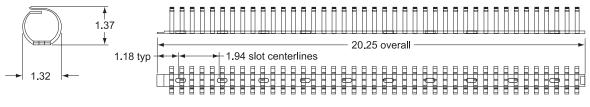




Wiring Duct

- 10 and 15 Series compatible
- Strips interlock for end-to-end attachment
- Available in gray
- Interlocked length 19.82"
- Overlapping fingers mean no separate cover and no sharp edges
- 10 bolt holes per section, 3 bolt assemblies per length for typical applications





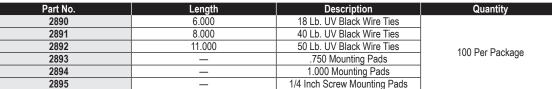
			Series
2899 Wire Duct	.052	(3) 3426 🔀	10 Series
✓ = 10 Series Compatible Part		(3) 3487	15 Series

Cable Ties & Mounting

- Organizes tubing and wires
- · Compatible with all profile series
- Sold in packages of 100 ties
- · High tensile strength

Recommended Mounting Hardware (Mount to T-Slot):

Part No.	Qty	Description
3059	1	1/4-20 x 3/8" BHSCS
AND		
3382	1	¹ /4-20 Economy T-Nut





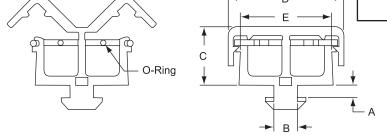
Accessories

80/20[®] Inc. The Industrial Erector Set[®] THE STANDARD

Cable & Tube Clip, 1/4 Turn Fiberglass Reinforced Nylon, Black

- 15 Series compatible
- Attach cable or tube without the need for cable ties
- Can be opened and closed repeatedly
- Twist 1/4 turn to lock in T-slot





Part No.	A	B (Slot Tab)	С	D	E	F	Lbs.	Compatibility Code*
12319	.177	.315	.787	1.575	1.283	.630	.02	8-15, 8-40

С

D

.063

Æ

Cable & Tube Clip

Fiberglass Reinforced Nylon, Black

- 15 Series compatible
- Attach cable or tube without the need for cable ties
- · Can be opened and closed repeatedly



→ ØH → O-Ring

⊷ øG

.787

* See Compatibility Code information on page 152.

1.575

1.283

.630



Recommended Mounting Hardware (Mount to T-Slot):

(I bs

.02

Description

M4 x 12mm SHCS & Drop-In T-nut

Compatibility Code'

8-15, 8-30, 8-40, 10-45

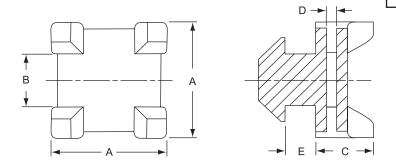
8-15, 8-30, 8-40

Cable Mount Block, 1/4 Turn

Fiberglass Reinforced Nylon, Black

- 15, 30, 40 and 45 Series compatible
- Attach cable ties to block in two directions
- Twist 1/4 turn to lock in T-slot





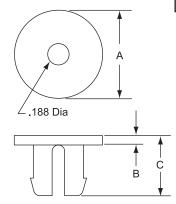
	Part No.	Α	В	C	D	E	Slot Tab	Lbs.	Compatibility Code*
[12316	.866	.394	.433	.079	.169	.315	.01	8-15, 8-40

* See Compatibility Code information on page 152.

Nylon T-Slot Nut

- 15 Series compatible
- Light-duty fastening method for 15 Series accessories
- · Remains in place even in vertical applications
- Tightening the #12 sheet metal screw expands the nut into the T-slot





Part No.	Description	Quantity	A	В	C	Lbs.
3348	T-Slot Nuts w/screws	12 per bag	.565	.060	.325	.309 bag
3346	T-Slot Nuts only	50 per bag	.565	.060	.325	.071 bag

7

alize in

Part No.

12025

12026

A (Slot Tab

None

.315

Qty

.315

Part No.

75-3560

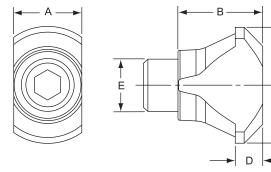
G

.177

Anodize Breaker Zinc-Plated Steel

- Penetrates anodizing to provide grounding continuity between 40 Series profiles
- Twist breaker into the T-slot, tilt at 45° angle, then drive the M6 set screw into the seam of the mating profiles







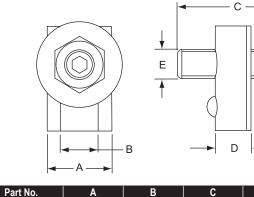
Part No.	Α	В	С	D	E	Lbs.	Compatibility Code*
12328	.315	.394	.528	.126	M6	.012	8-15, 8-40

.283

M6

Grounding Terminal Zinc-Plated Steel/Brass

- · For use in applications such as electronics assembly, where electrostatic charges must be avoided
- Creates a conductive connection to T-slotted profiles



.307




Compatibility Code

8-15.8-40

Laminated Table Tops

- Quality 1.25" high-pressure laminate table tops
- · Perfect choice for completing your custom workstation
- Available in gray color
- 1/8" PVC bumper edge coordinates with table color



Part No.	Size	Lbs.
2800	1.25" x 30" x 48"	50.000
2802	1.25" x 30" x 60"	63.000
2804	1.25" x 30" x 72"	75.000
2806	1.25" x 36" x 72"	90.000

Table Top Fastening Kit

- Fastening kit includes:
 - 1 4295 15 Series slotted inside corner bracket
 - 1 3330 5/16-18 x 5/8 FBHSCS
 - 1 3282 15 Series 5/16-18 drop-In T-nut
 - 1 3760 5/16 bright zinc washer
 - 1 #14 x 1 1/4" Phillips pan head sheet metal screw



* See Compatibility Code information on page 152.

.531

12324

7

.042

80/20[°] Inc. The Industrial Erector Set® THE STANDARD

- 10 and 15 Series compatible
- Stock length 144"

Cart Guard[®]

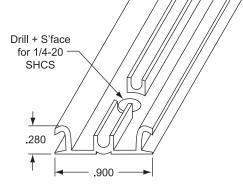
• 1" x 1" flexible PVC bumper protects your stuff

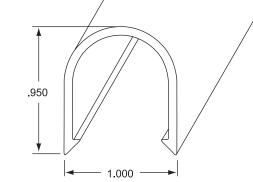
oV¢

000 P

- Bolt-on mounting base allows Cart Guard[®] to snap to your frame
- Stock colors available include black, red, blue and gray
- Refer to page 563 for cut to length services








Part No.	Description
2854	Mounting Base
2855	Black Cover
2856	Gray Cover
2857	Red Cover
2858	Blue Cover

Bolt Kits	Series
3486*	10 and 15 Series

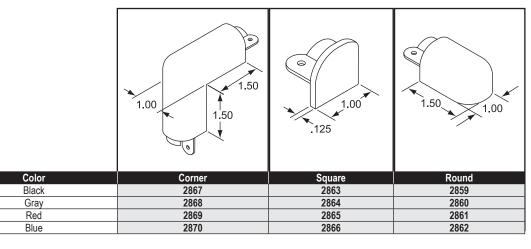
*NOTE: Mounting Base Part No. 2854 requires one (1) 3486 for every four (4) inches of Cart Guard®

Cart Guard[®] Corners 664

- Cap off your Cart Guard bumpers
- Square end, round end, 90° corner options
- Available in matching Cart Guard colors
- Mounting hardware included Part No. 3626 (1 per mounting hole)



Fractional



Helpful Hints:

If you are applying Cart Guard to an application, choose the profiles that will be connected to the Cart Guard. Use the information below to determine the lengths of your Cart Guard and Mounting Base according to the "Corners" you are using. If you are using the ...

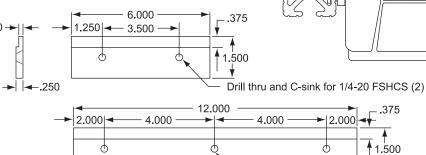
- 1. Square End Cart Guard Corner, you will need to:
- Order a piece of Cart Guard which is 1/4" less than your covered length.
- Order a piece of Mounting Base which is 1/4" less than your profile length.
- 2. Round End Cart Guard Corner, you will need to:
 - Order a piece of Cart Guard which is 3" less than your covered length.
 - Order a piece of Mounting Base which is 1" less than your profile length
- 3. 90 Degree Cart Guard Corner, you will need to:
- Order a piece of Cart Guard which is 3" less than your covered length.
- Order a piece of Mounting Base which is the same length as the profile.



Step-by-Step Installation:

Bolt Mounting Base to profile with recommended fasteners. 2 Place "corners" on the ends with supplied flathead screws. Snap on Cart Guard.

Aluminum Container Hangers



── Drill thru and C-sink for 1/4-20 FSHCS (3)

Part No.	0	utside Dimension	IS		Lbs.			
—	L	W	Н	L	W	Н	—	
2230	5.375	4.125	3.000	4.750	3.437	2.812	.120	
2240	7.375	4.125	3.000	6.750	6.750 3.437		.250	
2250	10.875	5.500	5.000	10.250	4.375	4.750	.630	
2270	10.875	11.000	5.000	10.250	10.000	4.750	.965	
2271	10.750	8.250	7.000	10.000	6.562	6.750	1.155	
2272	14.750	8.250	7.000	14.000	6.562	6.750	2.167	
2264		6" aluminur	m container hange	r includes mountin	g hardware		.210	
2265	12" aluminum container hanger includes mounting hardware							
8507		C	container hanger p	rofile anodized ma:	x. length 120"			
8508		С	ontainer hanger pi	ofile mill finish ma	x. length 145"			

For lengths other than 145" see page 563 in Section 12 for 7212 cut-to-length service.

Accessories

80/20[®] Inc. The Industrial Erector Set® THE STANDARD

• 10 and 15 Series compatible

AkroBins are made in the USA

In stock for immediate shipment

Available in red, blue or yellow (specify color when ordering)

Choose from six sizes

Large label slot

.100 -

AkroBins[®]

NVD

Bins hang from aluminum container hanger

Polypropylene storage bins that hang or stack

Develop your own customized storage system

that mounts to T-slot (hardware included)

2004

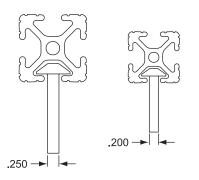


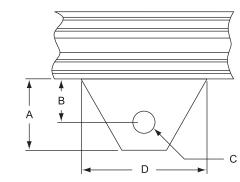




- 10 and 15 Series compatible
- Made of high-strength black nylon
- Ideal for hanging air tools, cable reels, heavy door panels or transporting cables; 100 lb. capacity
- Slides into the profile end and moves easily in the T-slot







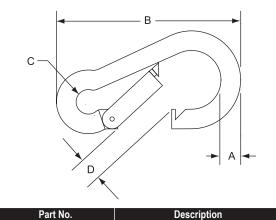
Part No.	Description	Α	В	С	D	Lbs.
2099 🔀	Tool Hanger 10 Series	1.100	.686	.328	2.00	.012
2100	Tool Hanger 15 Series	1.600	1.05	.500	3.00	.028
	ů – – – – – – – – – – – – – – – – – – –					

🔀 = 10 Series Compatible Part

2108

Spring Snap Hook

- Works with 10 and 15 Series plastic tool hangers
- Easy to change tools or devices
- Strong 550 lbs. breaking strength
- Made of electro-galvanized mild steel



Spring Snap Hook

Lbs

.060

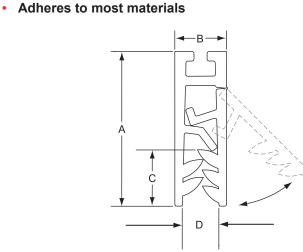
.312

2.375

.312

.250

ovo Plastic Document Holder Snaps shut to hold documents securely • Holds paper, vinyl, and fabric up to .040" thick Adhesive peel & stick strip backing -R








Part No.	Standard Length	Description	Α	В	C	D	Lbs.
2851	3.000"	Adhesive Mount Document Holder	.812	.282	.343	.173	.019
2852	22.000"	Adhesive Mount Document Holder	.812	.282	.343	.173	.136

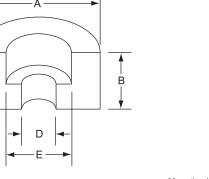
Label Holders

- Snaps into T-slot of 10 and 15 Series profiles
- · Heavy-duty clear plastic with non-glare finish
- Sold in packs of 25



Part No.	Size - Inch	Description	Lbs.	Units	Compatibility Code*
2843 🔀	1" x 3"		.026		6-10. 6-25
2844 🔀	1" x 6"	T-Slot Label Holder	.052	Dor Dkg. of 25	0-10, 0-25
2845	2" x 4"		.068	Per Pkg. of 25	8-15. 8-30. 8-40
2846	2" x 6"		.101		0-13, 0-30, 0-40

* See Compatibility Code information on page 152.



.312 .343

Bumper Part No.	Qty	Hardware Description
2850	1	1/4-20 x 1/2" BHSCS & Economy T-Nut
2849	1	5/16-18 x 9/16" FBHSCS & Economy T-Nut

.281 .312

.531 .750

Lbs. .053 .089

Part No.

80/20[®] Inc. The Industrial Erector Set[®]

THE STANDARD Rubber Bumper


• 10 or 15 Series compatible

vibration dampeners

Bolts to T-slot with included hardware

Can be used as door stops, shock mounts,

Made of butadiene styrene rubber



1.000

1.500





С

Description

Styrene Butadiene Bumper

Mounting Hardware (Included):

.562 .625

Bumper Part No.	Qty	Hardware Description
2850	1	1/4-20 x 1/2" BHSCS & Economy T-Nut
2849	1	5/16-18 x 9/16" FBHSCS & Economy T-Nut



Available in black PVC



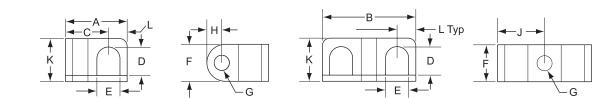
449

80/20[®] Inc. The Industrial Erector Set[®] **THE STANDARD**

Tube and Wire Clamps

- 10 and 15 Series compatible
- Mounts 1/8" through 1" O.D. tubing and wires
- Made from tough black polypropylene
- Attaches easily to T-slots
- Organizes tubing and wires
- Resists oils, chemicals, and acids
- Stackable design
- High-strength, low cost





					_	_	_						
Part No.	Tube Size	A	В	C	D	E	F	G	H	J	K	L	Lbs.
Single Clamp													
2500	1/8"	.875		.605	.120	.125	.468	.250	.250		.406	.270	.004
2501	1/4"	.875		.610	.235	.250	.468	.250	.240		.406	.265	.004
2502	3/8"	1.062	Ι	.725	.360	.375	.625	.250	.270		.593	.337	.008
2503	1/2"	1.343		.875	.500	.500	.781	.250	.250		.970	.468	.016
2504	3/4"	1.656		1.035	.745	.750	.781	.250	.250		1.187	.621	.023
2505	1"	1.656		1.010	.950	1.000	.781	.250	.250		1.187	.646	.020
Double Clamp													
2506	1/8"	—	1.218	-	.120	.125	.468	.250	.250	.600	.406	.258	.005
2507	1/4"	—	1.218	-	.235	.250	.468	.250	.240	.600	.406	.258	.006
2508	3/8"	—	1.656	-	.360	.375	.625	.250	.270	.800	.593	.344	.011
2509	1/2"	—	2.093	-	.590	.500	.781	.250	.250	1.050	.890	.453	.025
2510	3/4"	—	2.750	-	.745	.750	.781	.250	.250	1.360	1.187	.625	.036
2511	1"	—	2.750	—	.950	1.000	.781	.250	.250	1.375	1.187	.625	.027

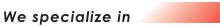
Fastener Size:

7

450

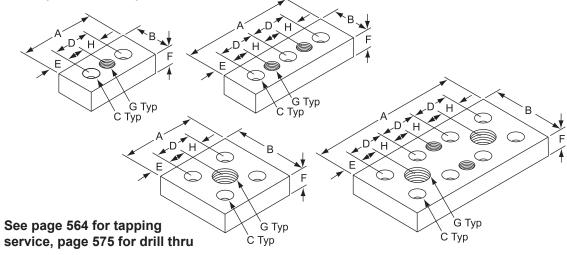
Description	10 Series	15 Series	Recommende	d Mount	ing Hard	ware*		
1/8" Tube and Wire Clamps	1/4-20 x 3/4"	1/4-20 x 3/4"	Part No.	2500	2501	2502	2503	2504
1/4" Tube and Wire Clamps	1/4-20 x 3/4"	1/4-20 x 7/8"	Fall NO.	2506	2507	2508	2509	2510
3/8" Tube and Wire Clamps	1/4-20 x 7/8"	1/4-20 x 1"	10 Series 🔀	3304	3304	3305	3307	3308
1/2" Tube and Wire Clamps	1/4-20 x 1 1/4"	1/4-20 x 1 1/4"	15 Series	3304	3305	3306	3307	3308
3/4" Tube and Wire Clamps	1/4-20 x 1 1/2"	1/4-20 x 1 1/2"	* Bolt assemblies are for unstacked tube clamps.					
1" Tube and Wire Clamps	1/4-20 x 1 1/2"	1/4-20 x 1 1/2"	All assemblies consist of 1/4-20 SHCS and economy T-Nut.					

🔀 = 10 Series Compatible Part



Pressure Manifold Plates

- 10 and 15 Series compatible
- Includes all mounting hardware and gaskets
- Made of 6105-T5 clear anodized aluminum ٠
- Make your own custom manifolds -See pages 203-220 for Structural Shapes
- Pressurize your frame with most fluids and gases
- 150 psi maximum pressure



service, page 575 for drill thru

7

i ait ito.	· ·		· · ·	6	I –		I 🗸 I	
10 Series								
	2.000	1.000	1	1.000	.500	.500	1/4" NPT	.500
2151			-					
2159	2.000	2.000		1.000	.500	.500	3/8" NPT	.500
2341	2.000	1.000	Drill	1.000	.500	.500	—	—
2349	2.000	2.000	thru and	1.000	.500	.500		—
2439	2.000	1.000		1.000	.500	.500	1/8" NPT	.500
2446	3.000	1.000	C-bore	1.000	.500	.500		_
2447	3.000	1.000	for 1/4-20	1.000	.500	.500	1/4" NPT	.500
2448	4.000	2.000	SHCS	1.000	.500	.500	—	_
2449	4.000	2.000	7 1	1.000	.500	.500	1/4" & 3/8" NPT	.500
2451	2.000	1.000		1.000	.500	.500		_
15 Series		-						
2150	3.000	1.500		1.500	.750	.750	3/8" NPT	.750
2160	3.000	3.000	7 1	1.500	.750	.750	1/2" NPT	.750
2161	4.500	1.500	7 1	1.500	.750	.750		_
2162	4.500	1.500	Drill thru	1.500	.750	.750	3/8" NPT	.750
2163	6.000	3.000	and C-bore	1.500	.750	.750		_
2164	6.000	3.000		1.500	.750	.750	3/8" & 1/2" NPT	.750
2340	3.000	1.500	for 5/16-18	1.500	.750	.750	-	_
2350	3.000	3.000	SHCS	1.500	.750	.750	-	
2440	3.000	1.500	1	1.500	.750	.750	1/4" NPT	.750
2441	3.000	1.500	7 1	1.500	.750	.750	3/8" NPT	.750
2450	3.000	1.500	1 1	1.500	.750	.750	<u> </u>	_



7

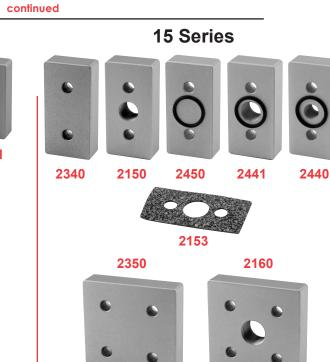
2152

2154

2159

2349

10 Series





2155



- Plates are supplied with either o-rings bonded in place or gaskets shipped loose
- O-ringed plates are mounted to the profile's T-slotted side to completely seal a hole, or seal a hole where air is to be released
- Gasketed plates are mounted to the profile's end to completely seal the end, or seal the end where air is to be released
- CR-20 is a cork and synthetic rubber material manufactured by Global Technology Systems
- See page 564 for tapping service, page 575 for drill thru

Replacement Gaskets and O-Rings							
	Gasket		0-F	Ring			
Size	Part No.	Material	Part No.	Material			
1" x 2"	2152 🔀	CR-20	2157	Buna-N			
1" x 3"	2172 🔀	CR-20	—	_			
2" x 2"	2154 🔀	CR-20	—	—			
2" x 4"	2173 🔀	CR-20	—	—			
1.5" x 3"	2153	CR-20	2156	Buna-N			
3" x 3"	2155	CR-20	—	—			
1.5" x 4.5"	2133	CR-20	_	—			
3" x 6"	2144	CR-20	—	—			

Profile ends must be tapped a minimum .75" deep for 10 Series or 1" deep for 15 Series. See page 463 for tapping services.

Part No.	Description	Size in Inches	NPT	Mounting Location	Lbs.
2341 🔀	Blank P. M. Plate	1 x 2	_	Profile End	.090
2439 🔀	Tapped P. M. Plate	1 x 2	1/8"	Profile Side	.080
2151 🔀	Tapped P. M. Plate	1 x 2	1/4"	Profile End	.075
2451 🔀	Blank P. M. Plate	1 x 2	—	Profile Side	.090
2446 🔀	Blank P. M. Plate	1 x 3	—	Profile End	.135
2447 🔀	Tapped P. M. Plate	1 x 3	1/4"	Profile End	.112
2349 🔀	Blank P. M. Plate	2 x 2	—	Profile End	.175
2159 🔀	Tapped P. M. Plate	2 x 2	3/8"	Profile End	.160
2448 🔀	Blank P. M. Plate	2 x 4	—	Profile End	.350
2449 🔀	Tapped P. M. Plate	2 x 4	1/4"(2) 3/8"(2)	Profile End	.320
2161	Blank P. M. Plate	1.5 x 4.5	—	Profile End	.540
2162	Tapped P. M. Plate	1.5 x 4.5	3/8"	Profile End	.495
2340	Blank P. M. Plate	1.5 x 3	—	Profile End	.360
2450	Blank P. M. Plate	1.5 x 3	—	Profile Side	.385
2150	Tapped P. M. Plate	1.5 x 3	3/8"	Profile End	. 330
2441	Tapped P. M. Plate	1.5 x 3	3/8"	Profile Side	.370
2440	Tapped P. M. Plate	1.5 x 3	1/4"	Profile Side	.370
2350	Blank P. M. Plate	3 x 3	_	Profile End	.725
2160	Tapped P. M. Plate	3 x 3	1/2"	Profile End	.685
2163	Blank P. M. Plate	3 x 6	_	Profile End	1.450
2164	Tapped P. M. Plate	3 x 6	1/2"(2) 3/8"(2)	Profile End	1.370

🔀 = 10 Series Compatible Part

© 2010 The Wiremold Company All Rights Reserved

Attach Mounting Clips

Connect Wiremold T

Mounting Clips

To Extrusi

Part No.	Description	Power Requirements	Cord Length	Surge Protection
2676	20" Long, 8 Outlet, Wiremold® Power Strip	15 amp	6 ft.	No
2670	13" Long, 4 Outlet, Wiremold® Power Strip	20 amp	6 ft.	No
2674	20" Long, 8 Outlet, Wiremold® Power Strip	20 amp	6 ft.	Yes
2675	20" Long, 8 Outlet, Wiremold® Power Strip	20 amp	15 ft.	Yes

Spring Clip Mounting:

Power Strips

to T-slots

except as noted

1) Pre-load the hardware onto the mounting clips.

Mounting clips and hardware are included

• All units are UL and ULC recognized components

No machining necessary - mounting clips attach

- Slide the mounting clips into the T-slot. 2)
- Place the mounting clips 1" (25mm) in from each 3) end of the power strip and tighten the mounting clips into place.
- 4) Place power strip in one side of the mounting clips and snap into position.

Power Strip Plug Options

15 Amp Straight Blade




20 Amp Straight Blade

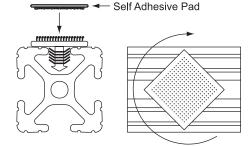
THE STANDARD T-Slot Velcro® Fastener

15 Series compatible

80/20[°] Inc. The Industrial Erector Set®

- Mounts lightweight panels and parts quickly and easily
- · The finned projection twists easily into the T-slot
- Includes a self-adhesive mating pad

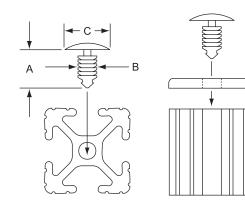




Part No.	Color	Series	Lbs.
3273	Black	15 Series	.005

Push-In Fastener

- Pushes into the center holes of 10 and 15 Series profiles
- Ideal for fastening end caps or as a document holder
- Available in red, blue, black, yellow or gray (please specify color)



Part No.	Series	А	В	C	Lbs.
3272 🔀	10 Series	.500	.230	.400	.0005
3274	15 Series	.625	.300	.695	.0020

🔀 = 10 Series compatible part





80/20[®] Inc. The Industrial Erector Set® THE STANDARD

Freestanding Guarding by 80/20®

- Modular easy to add onto or make smaller based on the immediate need
- Freestanding for easy movement
- Highly protective of employees and their work
 environment
- A wide variety of panel choices to choose from so you can still see your work, but protect everything and anything that needs to be protected

456



-